

# **Executive Summary**

### NRW achieves record result for FDI projects in 2021

- Global recovery in foreign direct investment, but uncertain outlook due to geopolitical situation and ongoing supply chain issues
- North Rhine-Westphalia records growth of +12% compared to 2020, thereby slightly outpacing global and
  German growth
- 458 FDI projects represent a new record since data collection began in North Rhine-Westphalia
- Investments from Europe account for over 60% of all projects
- Greater China, the Netherlands, the USA and Turkey in particular were significant investment source countries in 2021
- A particularly large number of major projects were realized in North Rhine-Westphalia in 2021
- Investments in important future areas underscore NRW's status as a location for innovation





# 1. FDI Reporting

### Definition of Foreign Direct Investments (FDI)

#### **Definition:**

Recording of direct investments by foreign investors (> 50%) that lead to

- the establishment of a new enterprise or
- the expansion of an existing enterprise in North Rhine-Westphalia.

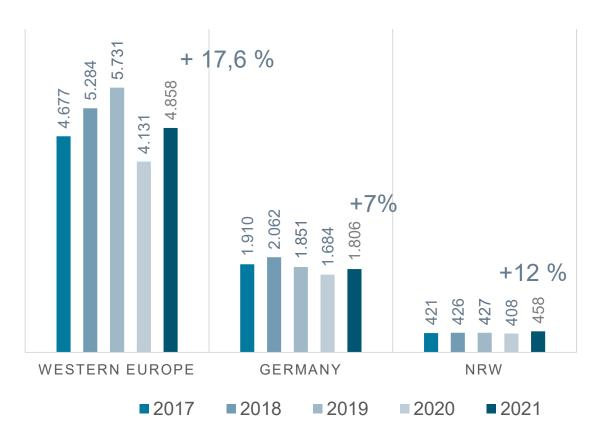
The investor's country of origin is the location of the global parent company. Not included as FDI are:

- The establishment of companies by individuals who contribute foreign capital or are of foreign origin.
- The establishment of joint ventures (unless they involve the creation of new jobs or a significant investment).
- Relocations of companies within North Rhine-Westphalia, provided they do not involve the creation of new jobs or a significant investment at the new location.
- Minority interests of foreign investors in a company of ≤ 50%.

# 2. Development of FDI projects in Germany and North Rhine-Westphalia 2017 - 2021

# Strong recovery of FDI projects in NRW

#### FDI cases in 5-year trend



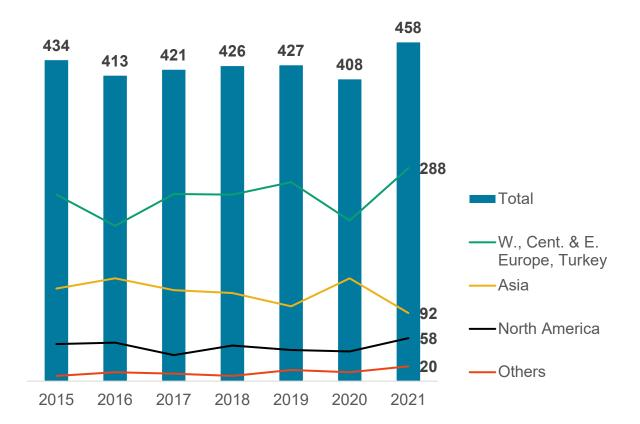
- Global rebound of Foreign Direct Investment
- NRW records growth of 12% year-on-year, slightly outperforming global and German growth
- Supply chain problems and a tense geopolitical world situation cloud future prospects
- Investments in semiconductors & renewable energy dominate investment activity worldwide

Source: Orbis, GTAI, EY, UNCTAD, own surveys



### NRW achieves record in foreign direct investment

FDI cases in North Rhine-Westphalia 2017 - 2021



- With 458 FDI projects, NRW records most investments since start of data collection
- Investments from Europe account for over 60% of all projects
- After a particularly strong year in 2020, investment projects from Asia are back at the level of previous years
- The level of investment from North America remains largely constant

Sources: fdi-Markets, Orbis database, own surveys



# Large number of investments from Turkey and Greater China

FDI cases in North Rhine-Westphalia - comparison 2020 & 2021

| Ranking      | 2020           | No. of projects |
|--------------|----------------|-----------------|
| 1 *          | Greater China  | 88              |
| 2 <b>C</b> * | Turkey         | 63              |
| 3            | Japan          | 40              |
| 4            | Netherlands    | 38              |
| 5            | USA            | 37              |
| 6            | Denmark        | 16              |
| 7            | United Kingdom | 14              |
| 8            | Switzerland    | 14              |
| 9            | France         | 11              |
| 10           | Sweden         | 10              |

| Ranking      | 2021           | No. of projects |
|--------------|----------------|-----------------|
| 1 *          | Greater China  | 69              |
| 2            | Netherlands    | 56              |
| 3 <b>C</b> * | Turkey         | 49              |
| 4            | USA            | 47              |
| 5            | United Kingdom | 30              |
| 6            | Switzerland    | 27              |
| 7            | Russia         | 27              |
| 8            | France         | 17              |
| 9            | Japan          | 16              |
| 10           | Austria        | 11              |

Sources: fdi-Markets, Orbis database, own surveys



# Record number of jobs created

FDI cases in North Rhine-Westphalia - comparison 2020 & 2021

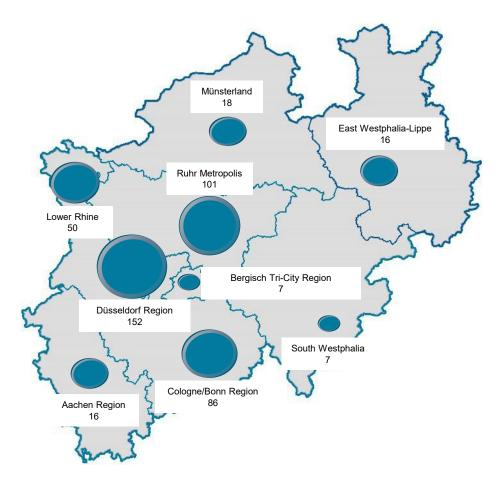
| Rang         | 2020                          | No. of jobs* |
|--------------|-------------------------------|--------------|
| 1            | USA                           | 2,547        |
| 2 *)         | Greater China                 | 1,203        |
| 3            | Japan                         | 820          |
| 4            | Denmark                       | 790          |
| 5 <b>C</b> ∗ | Turkey                        | 703          |
| 6            | Netherlands                   | 611          |
| 7            | United Kingdom                | 421          |
| 8            | Thailand                      | 300          |
| 9            | India                         | 153          |
| 10           | Switzerland                   | 140          |
|              | Total number of jobs forecast | 8,659        |

| Rang         | 2021                          | No. of jobs* |
|--------------|-------------------------------|--------------|
| 1            | USA                           | 3,038        |
| 2 *          | Greater China                 | 2,362        |
| 3            | Canada                        | 1,755        |
| 4            | Netherlands                   | 1,695        |
| 5            | Norway                        | 767          |
| 6 <b>C</b> * | Turkey                        | 596          |
| 7 💮          | India                         | 520          |
| 8            | Switzerland                   | 490          |
| 9            | Luxembourg                    | 490          |
| 10           | United Kingdom                | 479          |
|              | Total number of jobs forecast | 14,334       |



### The Rhine and Ruhr metropolitan regions continue to lead in investment

#### Number of FDI projects in 2021 in the NRW regions

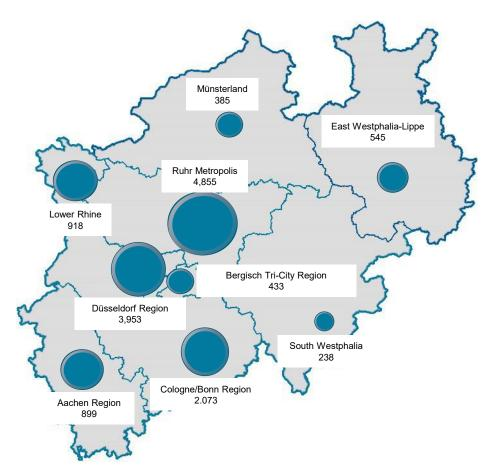


- One-third of all FDI projects in North Rhine-Westphalia are carried out in the Düsseldorf region - meaning that, as in previous years, a large number of projects are concentrated in the state capital
- Once again, the Ruhr Metropolis shows a clear improvement with a focus on commerce and logistics
- Rural regions also report major projects
- Particularly large number of expansions in the Düsseldorf and Cologne/Bonn regions



### Record employment creation figures

#### Number of jobs\* in 2021 in the NRW regions



- Most potential jobs will be created in the Ruhr Metropolis with 4,855 – on average, the largest FDI projects were also located here in 2021
- In the Düsseldorf region, too, more new jobs than ever before were created by FDI projects, namely 3,963 jobs
- The size of projects in NRW has increased significantly compared to previous years, with an average of 31 jobs per project.

